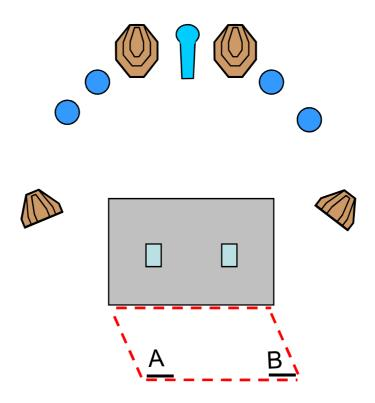
Stage 1



STAGE:1

COURSE: Medium Course SCORING: Comstock TARGETS: CT 4; CP 1; PL 4

MIN RNDS: 13 MAX PTS: 65

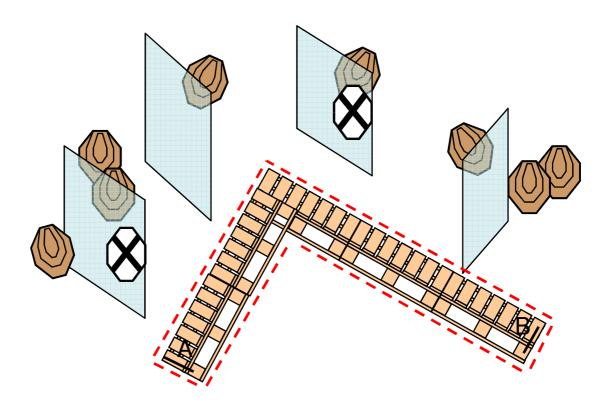
START POSITION: Standing relaxed at A or B facing downrange, both feet on the mark.

GUN CONDITION: Gun loaded and holstered. START/ STOP: Audible signal/ last shot. PENALTY: As per current IPSC rules.

PROCEDURE: After start signal shoot at all targets any order from the windows only and within the

marked area.

Stage 2



STAGE 2:

COURSE: Medium Course SCORING: Comstock

TARGETS: CT 8; some No-shoots

MIN RNDS: 16 MAX PTS: 80

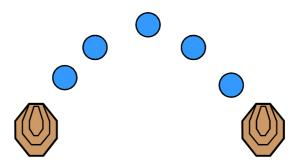
START POSITION: Standing relaxed at A or B facing downrange.


GUN CONDITION: Gun loaded and holstered START/ STOP: Audible signal/ last shot PENALTY: As per current IPSC rules

PROCEDURE: After start signal shoot at all targets any order from the platform only. Shooting while

standing not on the platform, will bring you 1 procedural error per shot fired.

Stage 3





STAGE: 3

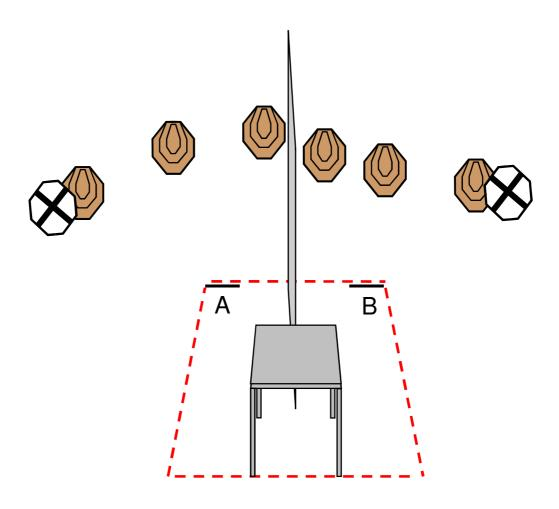
COURSE: Short Course SCORING: Comstock TARGETS: CT 2; PL 5

MIN RNDS: 9 MAX PTS: 45

START POSITION: Standing relaxed at A facing downrange.

GUN CONDITION: Gun loaded and holstered START/ STOP: Audible signal/ last shot PENALTY: As per current IPSC rules

Stage 4



STAGE: 4

COURSE: Medium Course SCORING: Comstock

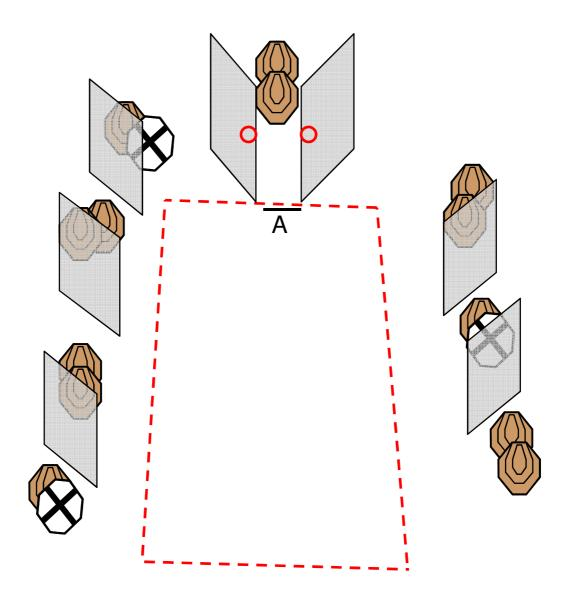
TARGETS: CT 6; some No-shoots

MIN RNDS: 12 MAX PTS: 60

START POSITION: Standing relaxed at A or B facing downrange.

GUN CONDITION: Gun loaded and holstered START/ STOP: Audible signal/ last shot PENALTY: As per current IPSC rules

Stage 5



STAGE:5

COURSE: Long Course SCORING: Comstock

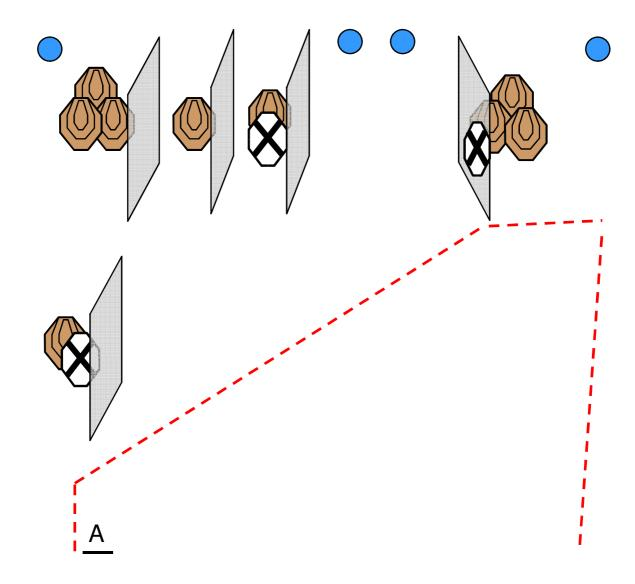
TARGETS: CT 13; some No-Shoots

MIN RNDS: 26 MAX PTS: 130

START POSITION: Standing relaxed at A facing downrange, both hands on the marks.

GUN CONDITION: Gun loaded and holstered START/ STOP: Audible signal/ last shot PENALTY: As per current IPSC rules

Stage 6



STAGE:6

COURSE: Long Course SCORING: Comstock

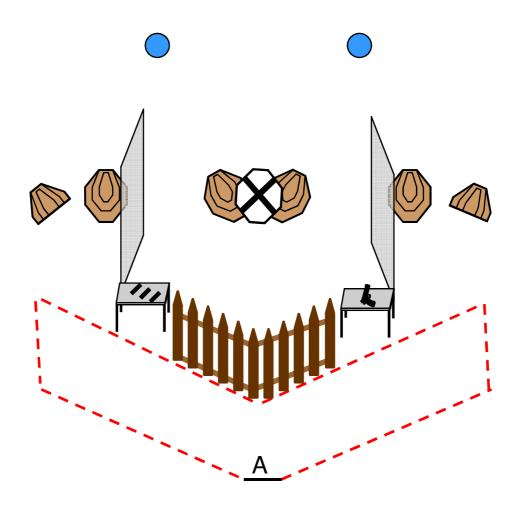
TARGETS: CT 9; PL 4; some No-shoots

MIN RNDS: 23 MAX PTS: 115

START POSITION: Standing relaxed at A facing downrange.

GUN CONDITION: Gun loaded and holstered START/ STOP: Audible signal/ last shot PENALTY: As per current IPSC rules

Stage 7



STAGE: 7

COURSE: Medium Course SCORING: Comstock

TARGETS: CT 6; PL 2; No-shoot

MIN RNDS: 14 MAX PTS: 70

START POSITION: Standing relaxed at A facing downrange.

GUN CONDITION: Gun totally empty lies on one of the tables, all usable magazines are on the other table.

START/ STOP: Audible signal/ last shot PENALTY: As per current IPSC rules

Stage 8



The International Practical Shooting Confederation - P.O. Box 972 Oakville, Ontario, Canada L6J 9Z9 Tel: (905) 849-6960 fax: (905) 842-4323

Course of Fire Type: Medium Classifier Stage **Stage Procedure:**

On start signal, turn then draw and from Area A shoot T1-T3 with **only** two rounds per target, then perform a mandatory reload and from Area A again shoot T1-T3 with **only** two rounds per target.

Note: Instruct shooters to be very careful not to draw until they

are facing down range.

Scoring: Virginia Count Targets: 3 Classic

Possible Points: Maximum Rounds: 12

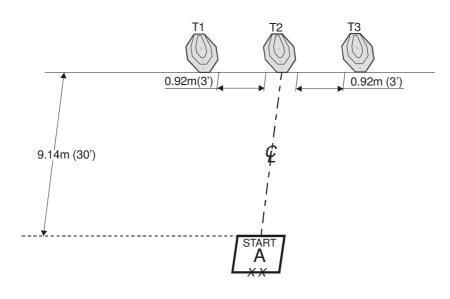
Standing relaxed in Area A, back to targets facing up range, toes of both feet against back line of Area A, both wrists above **Start Position:**

respective shoulders

Start: On audible signal

Last shot Stop:

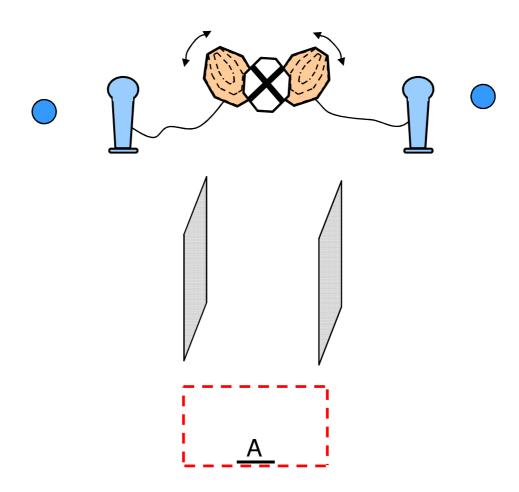
As per current edition IPSC rules Penalties:



Stage width 3.18m (10'5") →

SETUP NOTES: Set paper targets to 1.52m (5 feet) to the top of the targets. Area A, is 1m (3'3") by 1m (3'3").

Stage 9



STAGE: 9

COURSE: Short Course SCORING: Comstock

TARGETS: CT 2; CP 2; PL 2; some No-shoots

MIN RNDS: 8 MAX PTS: 40

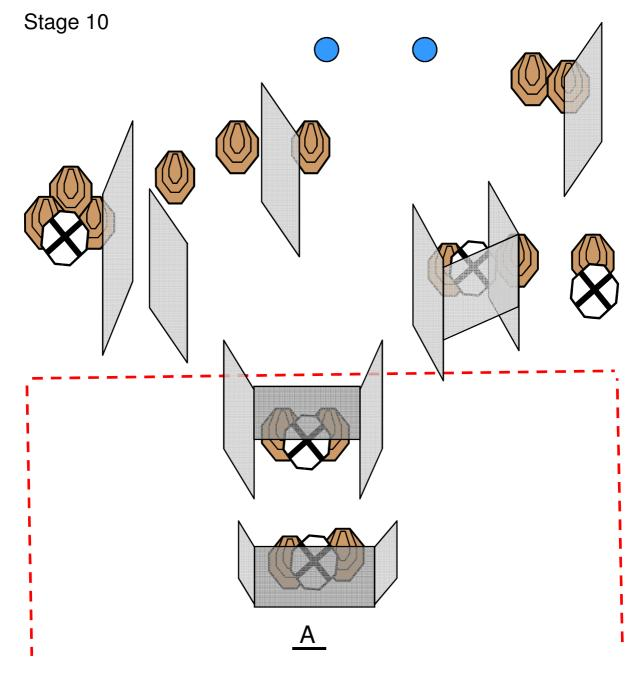
START POSITION: Standing relaxed at A facing downrange.

GUN CONDITION: Gun loaded and holstered START/ STOP: Audible signal/ last shot PENALTY: As per current IPSC rules

PROCEDURE: After start signal shoot at all targets any order from the marked area.

EQUIPMENT: Both Classic Poppers activates moving targets, moving targets stay visible at

their final position.



STAGE: 10

COURSE: Long Course SCORING: Comstock

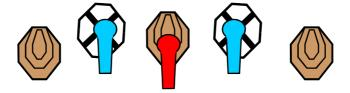
TARGETS: CT 15; PL 2; some No-shoots


MIN RNDS: 32 MAX PTS: 160

START POSITION: Standing relaxed at A facing downrange.

GUN CONDITION: Gun loaded and holstered START/ STOP: Audible signal/ last shot PENALTY: As per current IPSC rules

Stage 11





STAGE: 11

COURSE: Short Course SCORING: Comstock

TARGETS: CT 3; CP 2; some No-shoots

MIN RNDS: 8 MAX PTS: 40

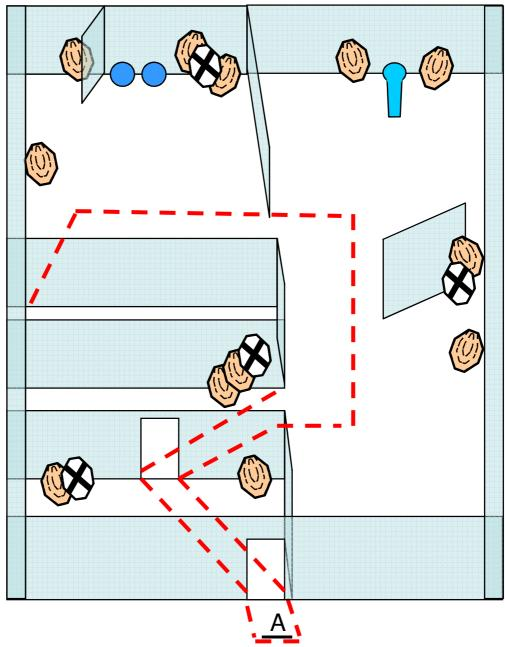
START POSITION: Standing relaxed at A facing downrange.

GUN CONDITION: Gun loaded and holstered START/ STOP: Audible signal/ last shot PENALTY: As per current IPSC rules

PROCEDURE: After start signal shoot at all targets any order from the marked area.

EQUIPMENT: Metal No-shoot does not fall.

Stage 12



STAGE: 12

COURSE: Long Course SCORING: Comstock

TARGETS: CT 12; CP 1; PL 2; some No-shoots

MIN RNDS: 27 MAX PTS: 135

START POSITION: Standing relaxed at A facing downrange.

GUN CONDITION: Gun loaded and holstered START/ STOP: Audible signal/ last shot PENALTY: As per current IPSC rules.